Step 1: Click the three dots.

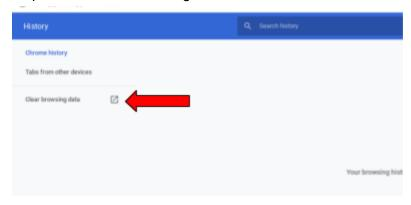


Step 2: Click History

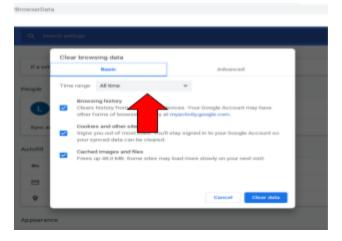
Step 3: Click History again



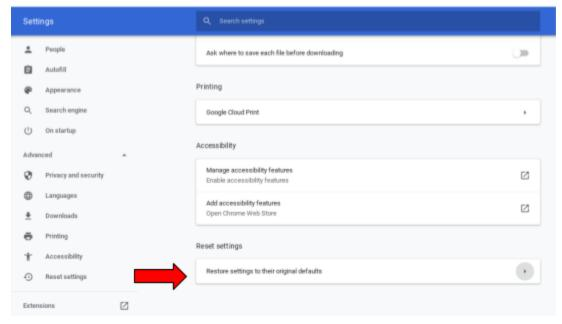
Step 4: Click clear browsing data



Step 5: click the time range box. (make sure that the boxes are all checked)



- Step 6: Click the one that says "All time"
- Step 7: Click clear data
- Step 8: Scroll down to the bottom then click "restore settings to their original default



Step 9: Click the reset settings (make sure that the box is checked)

